

Instituto Nacional de Investigação Agrária e Veterinária, I.P.



Screening Mediterranean shrubs selected by browsing goats against gastrointestinal strongyles

L Padre¹, C Costa¹, AT Belo²

¹MED – Évora University, Pólo da Mitra, 7006-554 Évora, Portugal ²INIAV – EZN, 2005-048 Vale de Santarém, Portugal lpadre@uevora.pt



VegMedCabras

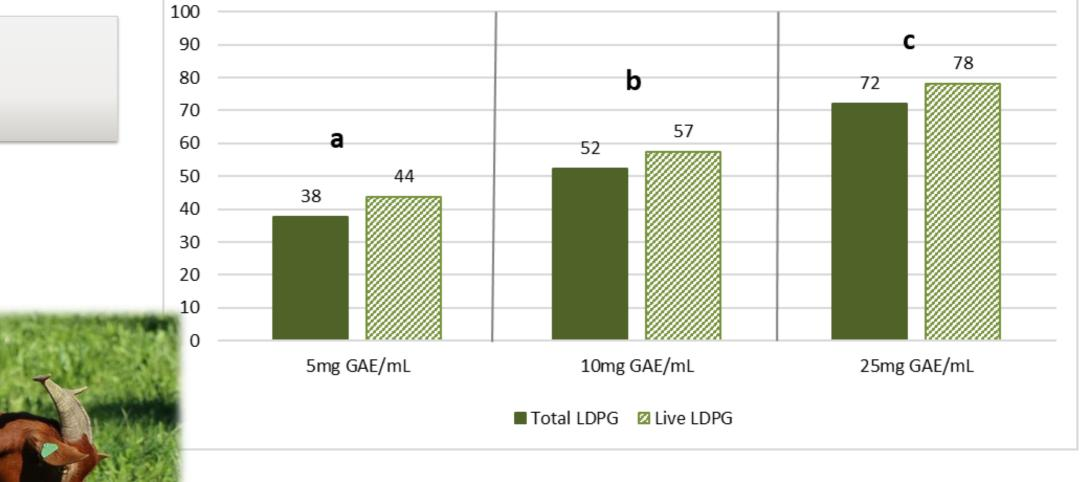
Objective

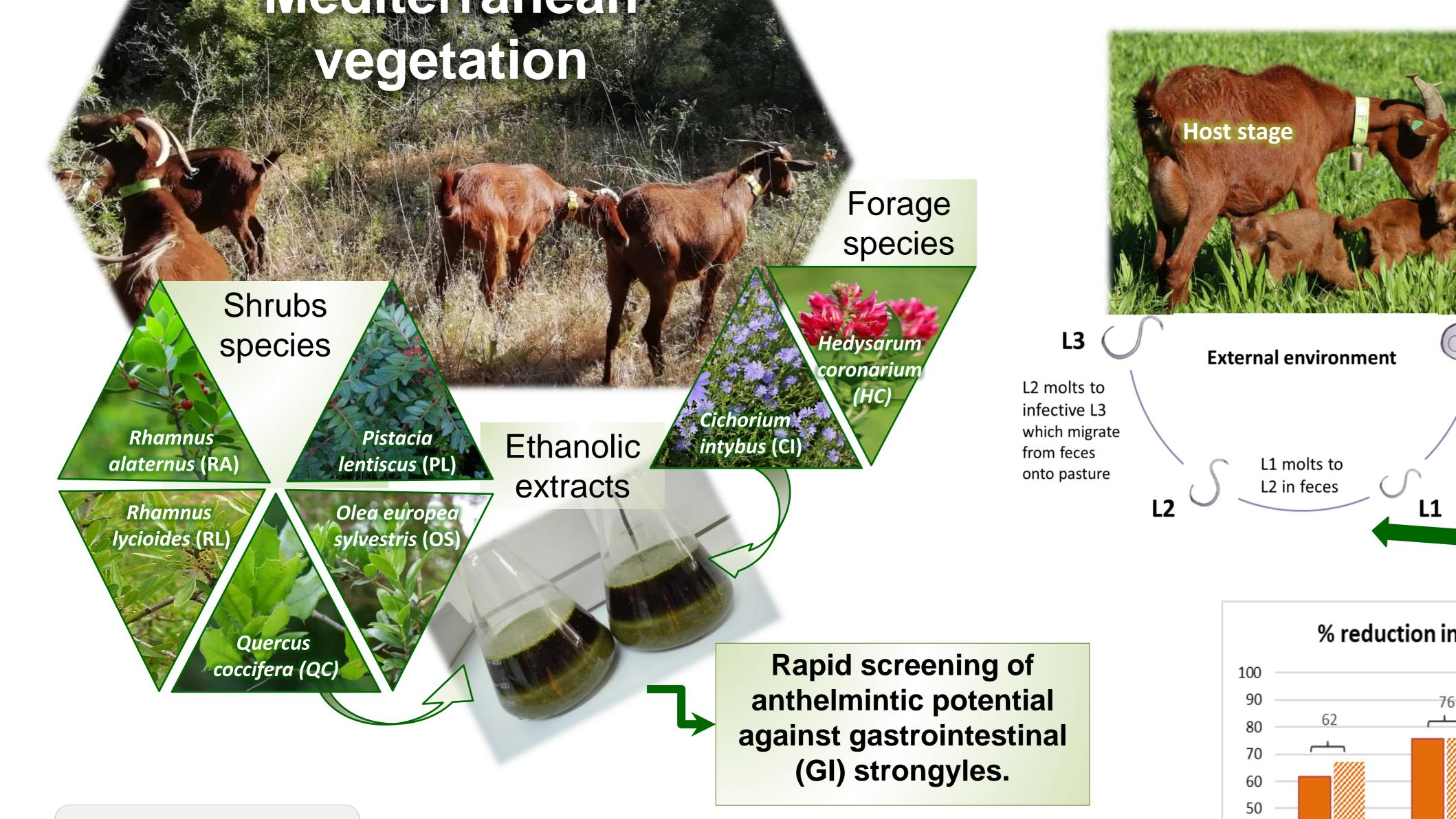
rranean

Results

% reduction in larvae developed /gram fresh feces

Colinanciado po

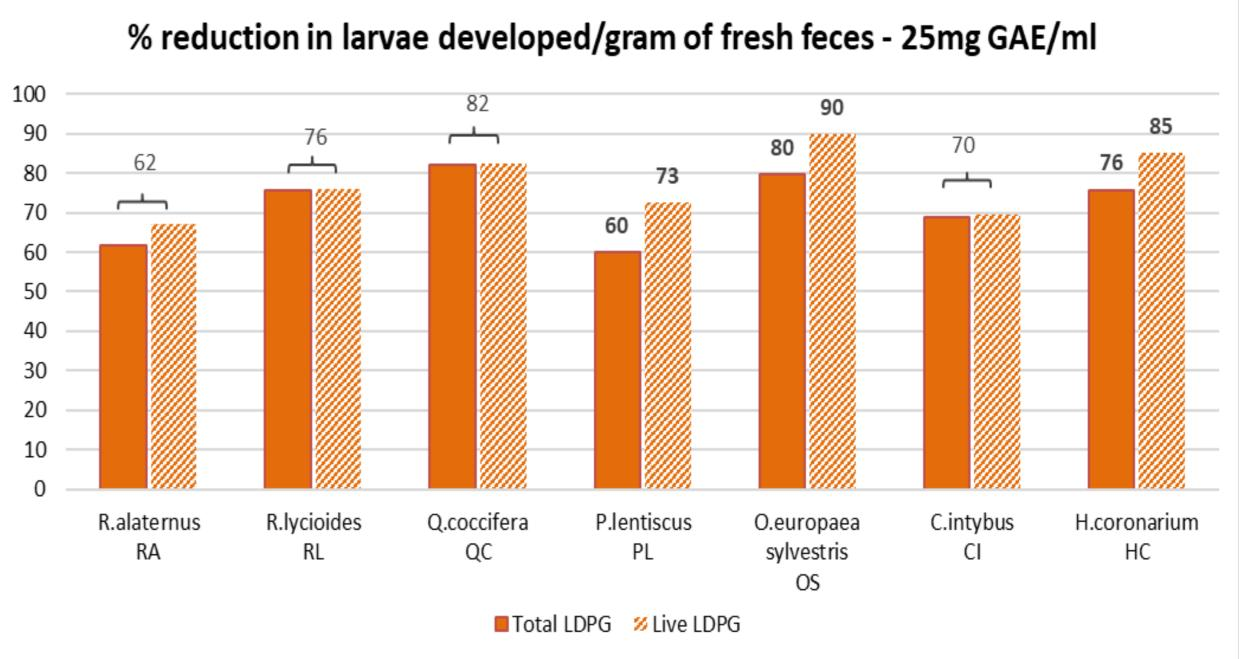




A reduction in LDPG was observed in all extracts. This reduction was significant (P<0.05) and highest for 25mg GAE/mL.



Reduction in live larvae



Eggs shed

in feces

Eggs hatch

to L1 in

feces

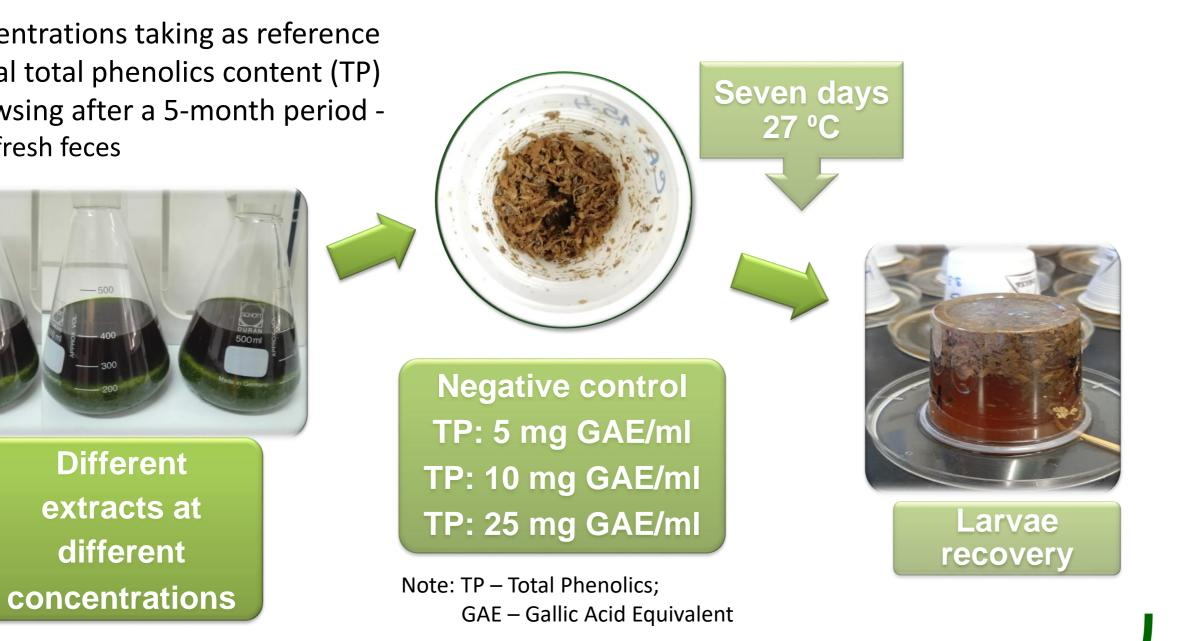


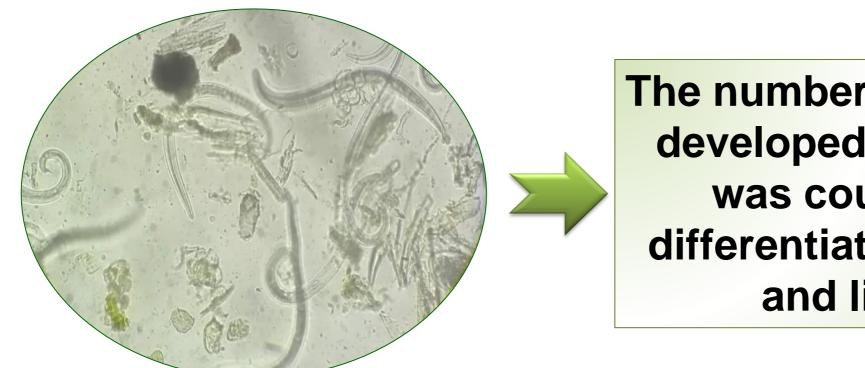
Extracts concentrations taking as reference the mean fecal total phenolics content (TP) for goats browsing after a 5-month period -8,7 mg GAE/g fresh feces

Different

extracts at

different





The number of larvae developed (LDPG) was counted differentiating total and live

- \Rightarrow Some extracts, besides showing ovicidal activity, have also larvicidal potential.
- ⇒ Extracts efficacy for reducing total LDPG was higher for QC (82%), OS (80%), HC and RL (76%) and CI (70%).
- ⇒ Reduction of live L3 was higher for OS (90%) and HC (85%).

Conclusions

The potential in reducing exogenous forms, namely L3 forms of GI strongyles, is an important aspect in the control of these parasitic populations, as it results in lower pasture contamination and consequently a lower reinfection rate of the animals.

- \Rightarrow The efficacy of each extract and concentration, as percentage of reduction in LDPG against control, was determined;
- Data was log transformed and submitted to analysis of variance. Means were compared by Tukey test at 5% significance level.

